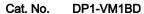
SARS-CoV-2 Spike RBD (Delta plus AY.1/AY.2) Protein





Description	
Source	Recombinant SARS-CoV-2 Spike RBD (Delta plus AY.1/AY.2) Protein is expressed from HEK293 with His tag at the C-Terminus.
	It contains Arg319-Phe541(K417N, L452R, T478K).
Accession	QHD43416.1
Molecular Weight	The protein has a predicted MW of 26.25 kDa. Due to glycosylation, the protein migrates to 35-40 kDa based on Bis-Tris PAGE result.
Endotoxin	Less than 1EU per μg by the LAL method.
Purity	> 95% as determined by Bis-Tris PAGE
	> 95% as determined by HPLC
Formulation and	Storage

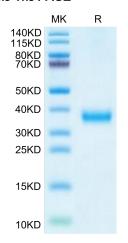
Formulation	Lyophilized from 0.22µm filtered solution in PBS (pH 7.4). Normally 8% trehalose is added as protectant before lyophilization.
Reconstitution	Centrifuge the tube before opening. Reconstituting to a concentration more than 100 µg/ml is recommended. Dissolve the lyophilized protein in distilled water.
Storage	-20 to -80°C for 12 months as supplied from date of receipt80°C for 3 months after reconstitution.Recommend to aliquot the protein into smaller quantities for optimal storage. Please minimize freeze-thaw cycles.

Background

The ongoing coronavirus disease 2019 (COVID-19) pandemic has prioritized the development of small-animal models for severe acute respiratory syndrome coronavirus 2 (SARS-CoV-2). The resulting mouse-adapted strain at passage 6 (called MASCp6) showed increased infectivity in mouse lung and led to interstitial pneumonia and inflammatory responses in both young and aged mice after intranasal inoculation. Deep sequencing revealed a panel of adaptive mutations potentially associated with the increased virulence. In particular, the N501Y mutation is located at the receptor binding domain (RBD) of the spike protein.

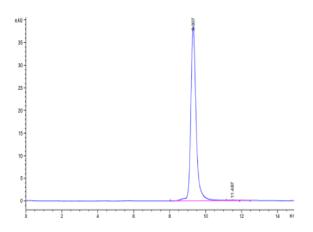
Assay Data

Bis-Tris PAGE



SARS-CoV-2 Spike RBD (Delta plus AY.1/AY.2) on Bis-Tris PAGE under reduced condition. The purity is greater than 95%.

SEC-HPLC



The purity of SARS-CoV-2 Spike RBD (Delta plus AY.1/AY.2) is greater than 95% as determined by SEC-HPLC.

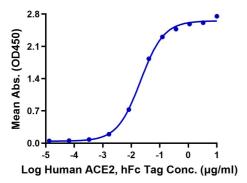
Cat. No. DP1-VM1BD



Assay Data

ELISA Data

SARS-CoV-2 Spike RBD (Delta plus AY.1/AY.2), His Tag ELISA 0.05µg SARS-CoV-2 Spike RBD (Delta plus AY.1/AY.2), His Tag Per Well



Immobilized SARS-CoV-2 Spike RBD, His Tag (Delta plus AY.1/AY.2) at $0.5\mu g/ml$ ($100\mu l/Well$) on the plate. Dose response curve for Human ACE2, hFc Tag with the EC₅₀ of 21ng/ml determined by ELISA.