## Human FGF4 Protein

### Cat. No. FGF-HE004

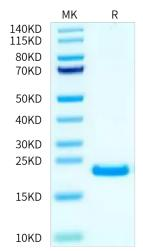
# κλιτυς

Description	
Source	Recombinant Human FGF4 Protein is expressed from E.coli without tag.
	It contains Ala31-Leu206.
Accession	P08620-1
Molecular Weight	The protein has a predicted MW of 19.29 kDa. The protein migrates to 20-24 kDa based on Bis-Tris PAGE result.
Endotoxin	Less than 0.1 EU per μg by the LAL method.
Purity	> 95% as determined by Bis-Tris PAGE
Formulation and St	torage
Formulation	Supplied as 0.22 µm filtered solution in PBS (pH 7.4).
Storage	Valid for 12 months from date of receipt when stored at -80°C. Recommend to aliquot the protein into smaller quantities for optimal storage. Please minimize freeze-thaw cycles.
Background	
	Fibroblast growth factor-4 (FGF-4), a highly mitogenic protein encoded by the k-fgf/hst oncogene, stimulates the

growth of a variety of cells of mesenchymal and neuroectodermal origin. It is a member of the FGF family and plays several important roles in bone development during embryogenesis.

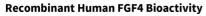
### Assay Data

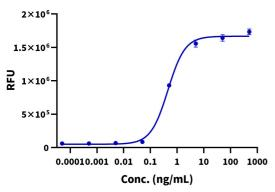




Human FGF4 on Bis-Tris PAGE under reduced condition. The purity is greater than 95%.

#### **Cell Based Assay**





Measured in a cell proliferation assay using Balb/c 3T3 mouse fibroblasts. The ED50 for this effect is typically 0.1 - 1 ng/mL (QC Test).