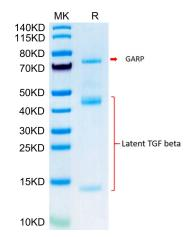
# Biotinylated Mouse GARP&Latent TGF beta 1 Complex Protein

### Cat. No. GAT-MM401B

Description	
Source	Recombinant Biotinylated Mouse GARP&Latent TGF beta 1 Complex Protein is expressed from HEK293 with His tag and Avi tag at the N-Terminus.
	It contains Ala18-Leu628(GARP)&Leu30-Ser390(Latent TGF beta 1).
Accession	G3XA59(GARP)&P04202(Latent TGF beta 1)
Molecular Weight	The protein has a predicted MW of 66.6 kDa (GARP)&44.2 kDa (Latent TGF beta 1). Due to glycosylation, the protein migrates to 72-76 kDa (GARP)&13 kDa&45-47 kDa (Latent TGF beta 1) based on Bis-Tris PAGE result.
Endotoxin	Less than 1EU per μg by the LAL method.
Purity	> 95% as determined by Bis-Tris PAGE
	> 95% as determined by HPLC
Formulation and S	Storage
Formulation	Lyophilized from 0.22µm filtered solution in PBS (pH 7.4). Normally 8% trehalose is added as protectant before Iyophilization.
Reconstitution	Centrifuge the tube before opening. Reconstituting to a concentration more than 100 µg/ml is recommended. Dissolve the lyophilized protein in distilled water.
Storage	-20 to -80°C for 12 months as supplied from date of receipt80°C for 3 months after reconstitution.Recommend to aliquot the protein into smaller quantities for optimal storage. Please minimize freeze-thaw cycles.
Background	
	GARP&Latent TGF Beta is a complex found on surface of many types of cells. In Tregs, GARP is involved in TCR-mediated activation of Latent TGF- $\beta$ and thus promoting secretion and activation of TGF- $\beta$ . Integrin $\alpha\nu\beta$ 8 on the surface of immune cells and other cells recognizes RGD in LAP, resulting in the release of mature TGF- $\beta$ from the TGF- $\beta$ &GARP complex.

## Assay Data

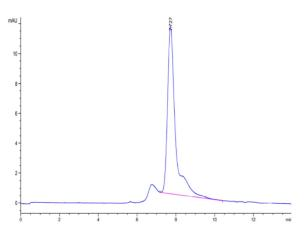
#### **Bis-Tris PAGE**



Biotinylated Mouse GARP&Latent TGF beta 1 Complex on Bis-Tris PAGE under reduced condition. The purity is greater than 95%.

KAGTUS

#### SEC-HPLC



The purity of Biotinylated Mouse GARP&Latent TGF beta 1 Complex is greater than 95% as determined by SEC-HPLC.

# Biotinylated Mouse GARP&Latent TGF beta 1 Complex Protein

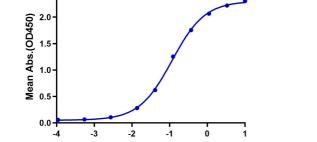
#### Cat. No. GAT-MM401B

# ᠺ᠕ᢏᠴ᠊᠐᠍᠋ᠶ

# Assay Data

#### ELISA Data





Immobilized Mouse ITGAV&ITGB6, His Tag at  $1\mu$ g/ml (100 $\mu$ l/well) on the plate. Dose response curve for Biotinylated Mouse GARP&Latent TGF beta 1 Complex, His Tag with the EC50 of 0.12 $\mu$ g/ml determined by ELISA.

Log Biotinylated Mouse GARP&Latent TGF beta 1, His Tag Conc.(µg/ml)