### **Human IL-1R1 Protein**

Cat. No. IL1-HM0R1



Description	
Source	Recombinant Human IL-1R1 Protein is expressed from HEK293 without tag.
	It contains Leu18-Thr332.
Accession	NP_000868.1
Molecular Weight	The protein has a predicted MW of 36.17 kDa. Due to glycosylation, the protein migrates to 50-65 kDa based on Bis-Tris PAGE result.
Endotoxin	Less than 1EU per μg by the LAL method.
Purity	> 95% as determined by Bis-Tris PAGE
	> 95% as determined by HPLC
Formulation and Charge	

#### Formulation and Storage

minimize freeze-thaw cycles.


Formulation	Lyophilized from $0.22~\mu m$ filtered solution in PBS (pH $7.4$ ). Normally $8\%$ trehalose is added as protectant before lyophilization.
Reconstitution	Centrifuge the tube before opening. Reconstituting to a concentration more than 100 µg/ml is recommended. Dissolve the lyophilized protein in distilled water.
Storage	-20 to -80°C for 12 months as supplied from date of receipt80°C for 3-6 months after reconstitution. 2-8°C for 2-7 days after reconstitution. Recommend to aliquot the protein into smaller quantities for optimal storage. Please

# **Background**

Interleukin 1 (IL-1) has long been known for its pleiotropic effects on inflammation that plays a complex, and sometimes contrasting, role in different stages of cancer development.IL-1R1 is the main receptor for both ligands and is expressed by various cell types, including innate and adaptive immune cell types, epithelial cells, endothelial cells, adipocytes, chondrocytes, fibroblasts, etc. IL-1 and IL-1R1 receptor interaction leads to a set of common signaling pathways, mainly the NF-kB and MAP kinase pathways, as a result of complex positive and negative regulations.

## **Assay Data**

#### **Bis-Tris PAGE**

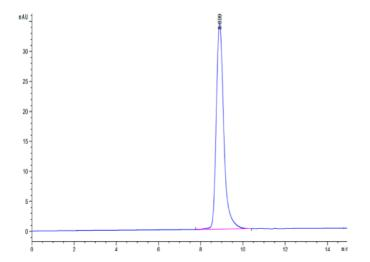


Human IL-1R1 on Bis-Tris PAGE under reduced condition. The purity is greater than 95%.

**SEC-HPLC** 

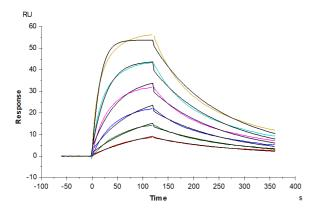


## **Assay Data**



The purity of Human IL-1R1 is greater than 95% as determined by SEC-HPLC.

### **SPR Data**



Human IL-1 Beta, His Tag captured on CM5 Chip via Anti-his antibody can bind Human IL-1R1, No Tag with an affinity constant of 11.37 nM as determined in SPR assay (Biacore T200).