Biotinylated Mouse IL-17A&F Protein





Description	
Source	Recombinant Biotinylated Mouse IL-17A&F Protein is expressed from HEK293 with His tag and Avi tag at the C-Terminus.
	It contains Ala26-Ala158(IL-17A)&Arg29-Ala161(IL-17F).
Accession	Q62386(IL-17A)&Q7TNI7-1(IL-17F)
Molecular Weight	The protein has a predicted MW of 17.9 kDa (IL-17A) and 14.9 kDa (IL-17F). Due to glycosylation, the protein migrates to 22-25 kDa and 27-30 kDa based on Bis-Tris PAGE result.
Endotoxin	Less than 1EU per μg by the LAL method.
Purity	> 95% as determined by Bis-Tris PAGE
	> 95% as determined by HPLC

Formulation and Storage

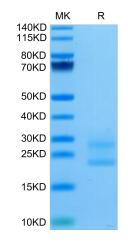
Formulation	Lyophilized from 0.22µm filtered solution in PBS (pH 7.4). Normally 8% trehalose is added as protectant before lyophilization.
Reconstitution	Centrifuge the tube before opening. Reconstituting to a concentration more than 100 μ g/ml is recommended. Dissolve the lyophilized protein in distilled water.
Storage	-20 to -80°C for 24 months as supplied from date of receipt80°C for 3 months after reconstitution.Recommend to aliquot the protein into smaller quantities for optimal storage. Please minimize freeze-thaw cycles.

Background

Interleukin17A (IL17A), also known as CTLA8, is a 1520 kDa glycosylated cytokine that plays an important role in antimicrobial and chronic inflammation. The six IL17 cytokines (IL17AF) are encoded by separate genes but adopt a conserved cystine knot fold.IL-17A is a ligand for IL17RA and IL17RC. The heterodimer formed by IL17A and IL17F is a ligand for the heterodimeric complex formed by IL17RA and IL17RC. Involved in inducing stromal cells to produce proinflammatory and hematopoietic cytokines.

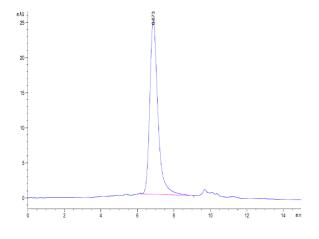
Assay Data

Bis-Tris PAGE



Biotinylated Mouse IL-17A&F on Bis-Tris PAGE under reduced condition. The purity is greater than 95%.

SEC-HPLC



The purity of Biotinylated Mouse IL-17A&F is greater than 95% as determined by SEC-HPLC.

Biotinylated Mouse IL-17A&F Protein

Cat. No. IL7-MM4AFB

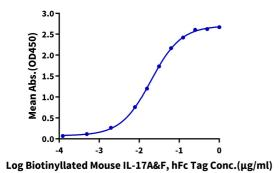
KAGTUS

Assay Data

ELISA Data

Biotinyllated Mouse IL-17A&F, hFc Tag ELISA

0.5μg Mouse IL-17R alpha, hFc Tag Per Well



Immobilized Mouse IL-17R alpha, hFc Tag at $5\mu g/ml$ (100 $\mu l/well$) on the plate. Dose response curve for Biotinylated Mouse IL-17A&F, His Tag with the EC50 of 19.6ng/ml determined by ELISA.