Biotinylated Human IL-17F Protein

Cat. No. ILF-HM419B



Description	
Source	Recombinant Biotinylated Human IL-17F Protein is expressed from HEK293 with His tag and Avi tag at the C-Terminus.
	It contains Arg31-Gln163.
Accession	Q96PD4
Molecular Weight	The protein has a predicted MW of 17.5 /14.9 kDa. Due to glycosylation, the protein migrates to 23-28 kDa based on Bis-Tris PAGE result.
Endotoxin	Less than 1EU per μg by the LAL method.
Purity	> 95% as determined by Bis-Tris PAGE
	> 95% as determined by HPLC

Formulation and Storage


Formulation and Storage	
Formulation	Lyophilized from 0.22µm filtered solution in PBS (pH 7.4). Normally 8% trehalose is added as protectant before lyophilization.
Reconstitution	Centrifuge the tube before opening. Reconstituting to a concentration more than 100 µg/ml is recommended. Dissolve the lyophilized protein in distilled water.
Storage	-20 to -80°C for 12 months as supplied from date of receipt80°C for 3 months after reconstitution.Recommend to aliquot the protein into smaller quantities for optimal storage. Please minimize freeze-thaw cycles.

Background

The Interleukin 17 (IL-17) family proteins, comprising six members (IL-17A through IL-17F), are secreted, structurally related proteins that share a conserved cystine-knot fold near the C-terminus, but have considerable sequence divergence at the Nterminus.IL-17F is ligand for IL17RA and IL17RC. The heterodimer formed by IL17A and IL17F is a ligand for the heterodimeric complex formed by IL17RA and IL17RC. Involved in stimulating the production of other cytokines such as IL6, IL8 and CSF2, and in regulation of cartilage matrix turnover.

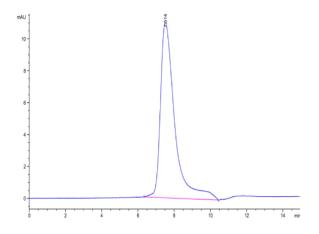
Assay Data

Bis-Tris PAGE



Biotinylated Human IL-17F on Bis-Tris PAGE under reduced condition. The purity is greater than 95%.

SEC-HPLC



The purity of Biotinylated Human IL-17F is greater than 95% as determined by SEC-HPLC.

Biotinylated Human IL-17F Protein

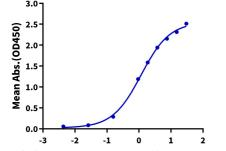
KAGTUS

Cat. No. ILF-HM419B

Assay Data ELISA Data

Biotinylated Human IL-17F, His Tag ELISA

0.2μg Human IL-17R alpha, hFc Tag Per Well



Log Biotinylated Human IL-17F, His Tag Conc.($\mu g/ml$)

Immobilized Human IL-17 R alpha, hFc Tag at 2μg/ml (100μl/well) on the plate. Dose response curve for Biotinylated Human IL-17F, His Tag with the EC50 of 1.16 μ g/ml determined by ELISA.