### **Human CD45/PTPRC Protein**

#### Cat. No. PTP-HM204



Description	
Source	Recombinant Human CD45/PTPRC Protein is expressed from HEK293 with hFc tag at the C-Terminus.
	It contains Gln26-Lys577.
Accession	P08575-3
Molecular Weight	The protein has a predicted MW of 87.53 kDa. Due to glycosylation, the protein migrates to 120-160 kDa based on Bis-Tris PAGE result.
Endotoxin	Less than 1EU per μg by the LAL method.
Purity	> 95% as determined by Bis-Tris PAGE
	> 95% as determined by HPLC
Formulation and	I Storage

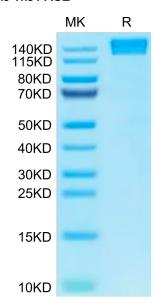
Formulation	Lyophilized from 0.22µm filtered solution in PBS (pH 7.4). Normally 8% trehalose is added as protectant before lyophilization.
Reconstitution	Centrifuge the tube before opening. Reconstituting to a concentration more than 100 µg/ml is recommended. Dissolve the lyophilized protein in distilled water.
Storage	-20 to -80°C for 12 months as supplied from date of receipt80°C for 3 months after reconstitution.Recommend to aliquot the protein into smaller quantities for optimal storage. Please minimize freeze-thaw cycles.

## **Background**

PTPRC (also known as CD45),T cells require the protein tyrosine phosphatase CD45 to detect and respond to antigen because it activates the Src family kinase Lck, which phosphorylates the T cell antigen receptor (TCR) complex. CD45 ativates Lck by opposing the negative regulatory kinase Csk. Paradoxically, CD45 has also been implicated in suppressing TCR signaling by dephosphorylating the same signaling motifs within the TCR complex upon which Lck acts.

### **Assay Data**

#### **Bis-Tris PAGE**

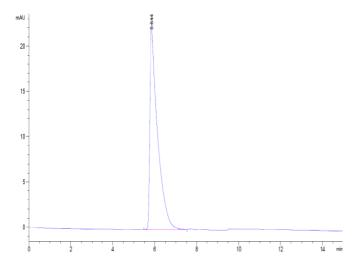


Human CD45 on Bis-Tris PAGE under reduced condition. The purity is greater than 95%.

**SEC-HPLC** 

# KAGTUS

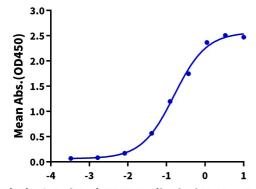
### **Assay Data**



The purity of Human CD45 is greater than 95% as determined by SEC-HPLC.

#### **ELISA Data**

## **Human CD45, hFc Tag ELISA** 0.05μg Human CD45, hFc Tag Per Well



Log Biotinylated Anti-CD45 Antibody, hFc Tag Conc.(µg/ml)

Immobilized AHuman CD45, hFc Tag at 0.5µg/ml (100µl/well) on the plate. Dose response curve for Biotinylated Anti-CD45 Antibody, hFc Tag with the EC50 of 0.16µg/ml determined by ELISA.