Cynomolgus PVRIG Protein

Cat. No. PVR-CM101



Description	
Source	Recombinant Cynomolgus PVRIG Protein is expressed from HEK293 with His tag at the C-Terminus.
	It contains Thr41-Asp171.
Accession	A0A2K5WVV8
Molecular Weight	The protein has a predicted MW of 14.78 kDa. Due to glycosylation, the protein migrates to 25-30 kDa based on Tris-Bis PAGE result.
Endotoxin	Less than 1EU per μg by the LAL method.
Purity	> 95% as determined by Tris-Bis PAGE
	> 95% as determined by HPLC

Formulation and Storage

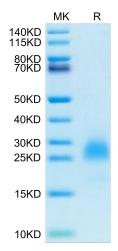
Formulation and Storage	
Formulation	Lyophilized from 0.22µm filtered solution in PBS (pH 7.4). Normally 8% trehalose is added as protectant before lyophilization.
Reconstitution	Centrifuge the tube before opening. Reconstituting to a concentration more than 100 µg/ml is recommended. Dissolve the lyophilized protein in distilled water.
Storage	-20 to -80°C for 12 months as supplied from date of receipt20 to -80°C for 3-6 months in unopened state after reconstitution.2-8°C for 2-7 days after reconstitution.Recommend to aliquot the protein into smaller quantities for optimal storage. Please minimize freeze-thaw cycles

Background

PVRIG (poliovirus receptor related immunoglobulin domain-containing protein), also known as CD112 receptor (CD112R), is an approximately 34 kDa single transmembrane protein in the poliovirus receptor-like protein (PVR) family.PVRIG is a cell surface receptor for NECTIN2. May act as a coinhibitory receptor that suppresses T-cell receptor-mediated signals. Following interaction with NECTIN2, inhibits T-cell proliferation. Competes with CD226 for NECTIN2-binding.

Assay Data

Tris-Bis PAGE

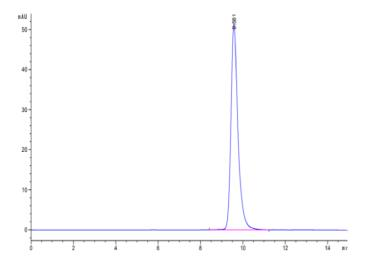


Cynomolgus PVRIG on Tris-Bis PAGE under reduced condition. The purity is greater than 95%.

SEC-HPLC



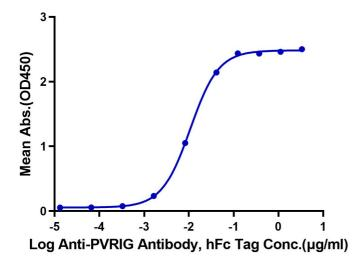
Assay Data



The purity of Cynomolgus PVRIG is greater than 95% as determined by SEC-HPLC.

ELISA Data

Cynomolgus PVRIG, His Tag ELISA 0.05µg Cynomolgus PVRIG, His Tag Per Well



Immobilized Cynomolgus PVRIG, His Tag at $0.5\mu g/ml$ (100 μ l/well) on the plate. Dose response curve for Anti-PVRIG Antibody, hFc Tag with the EC50 of 10.7ng/ml determined by ELISA.