## Biotinylated Human SIRP alpha V4 Protein





Description	
Source	Recombinant Biotinylated Human SIRP alpha V4 Protein is expressed from HEK293 with His tag and Avi tag at the C-Terminus.
	It contains Glu31-Arg370(E33G, L44S, T50S, T52I, R54H).
Accession	P78324 variant 4
Molecular Weight	The protein has a predicted MW of 39.8 kDa. Due to glycosylation, the protein migrates to 50-70 kDa based on Bis-Tris PAGE result.
Endotoxin	Less than 1EU per μg by the LAL method.
Purity	> 95% as determined by Bis-Tris PAGE
	> 95% as determined by HPLC

#### Formulation and Storage


1 officialist and otorage	
Formulation	Lyophilized from 0.22µm filtered solution in PBS (pH 7.4). Normally 8% trehalose is added as protectant before lyophilization.
Reconstitution	Centrifuge the tube before opening. Reconstituting to a concentration more than 100 µg/ml is recommended. Dissolve the lyophilized protein in distilled water.
Storage	-20 to -80°C for 12 months as supplied from date of receipt80°C for 3 months after reconstitution.Recommend to aliquot the protein into smaller quantities for optimal storage. Please minimize freeze-thaw cycles.

# **Background**

Signal regulatory protein  $\alpha$  (SIRP $\alpha$ ) is a regulatory membrane glycoprotein from SIRP family expressed mainly by myeloid cells and also by stem cells or neurons. SIRP $\alpha$  acts as inhibitory receptor and interacts with a broadly expressed transmembrane protein CD47 also called the "don't eat me" signal. Cancer cells highly expressed CD47 that activate SIRP  $\alpha$  and inhibit macrophage-mediated destruction.

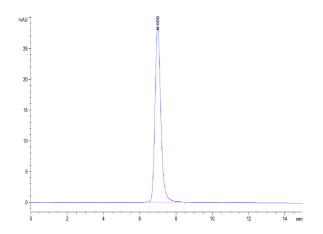
## **Assay Data**

#### **Bis-Tris PAGE**



Biotinylated Human SIRP alpha V4 on Bis-Tris PAGE under reduced condition. The purity is greater than 95%.

#### **SEC-HPLC**



The purity of Biotinylated Human SIRP alpha V4 is greater than 95% as determined by SEC-HPLC.

# Biotinylated Human SIRP alpha V4 Protein

Cat. No. SRP-HM4V4B

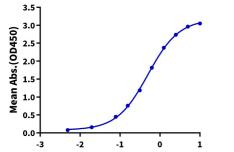
# KAGTUS

## **Assay Data**

## **ELISA Data**

### Biotinylated Human SIRP alpha V4, His Tag ELISA

0.2μg Human CD47, hFc Tag Per Well



Log Biotinylated Human SIRP alpha V4, His Tag Conc.(µg/ml)

Immobilized Human CD47, hFc Tag at  $2\mu g/ml$  (100 $\mu$ l/Well) on the plate. Dose response curve for Biotinylated Human SIRP alpha V4, His Tag with the EC50 of 0.5 $\mu$ g/ml determined by ELISA (QC Test).